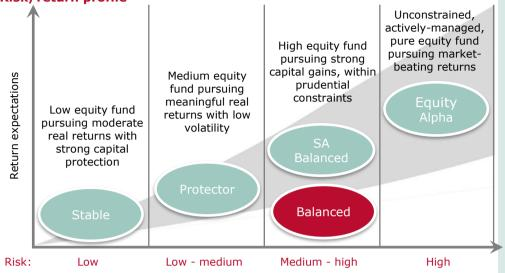
Minimum disclosure document/monthly fund fact sheet

## Camissa Balanced Fund March 2025

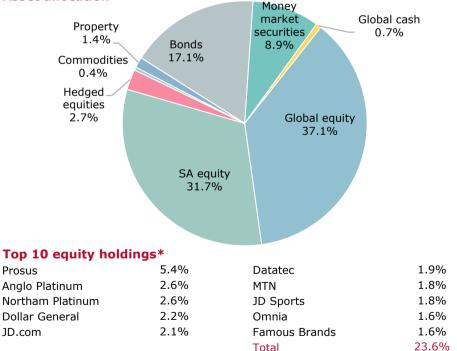
Date of issue: 14 April 2025

## Risk/return profile



This fund is Regulation 28 compliant and can invest in a wide variety of domestic and international asset classes (eg equities, listed property, conventional bonds, inflation-linked bonds and cash). As the fund aims to maximise returns, it will have a strong bias towards equities - typically the asset class with the highest expected long-term returns. The fund is positioned in our team's best ideas - which emanate from our bottom-up research process - and is actively managed to achieve an optimal risk/reward balance and consistent positive alpha.

## Asset allocation



\*Top holdings comprise domestic and global equities

- <sup>1</sup> TER (total expense ratio) = % of average NAV of portfolio incurred as charges, levies and fees in the management of the portfolio for rolling one and three-year periods to 31 March 2025. A higher TER does not necessarily imply a poor return, nor does a low TER imply a good return. The current TER may not necessarily be an accurate indication of future TERs.
- <sup>2</sup> TC (transaction costs) are unavoidable costs incurred in administering the financial products offered by Camissa Collective Investments and impact financial product returns. It should not be considered in isolation as returns may be impacted by many other factors over time including market returns, the type of financial product, the investment decisions of the investment manager and the TER. This is also calculated on rolling one and three-year periods to 31 March 2025.

8 Camissa Asset Management

E.



### **Fund objective**

To provide investors with high longterm capital growth, within the constraints of the statutory investment restrictions for retirement funds. The fund seeks to provide a moderate exposure to volatility in the short term.

This fund is suitable for

investors who are building up and growing their longterm retirement capital, while seeking capital growth. Investors would also be seeking to preserve the purchasing power of their capital over the long term, with a time horizon of three years

#### **Invest with us**

Contact your financial adviser or

Visit our website www.camissa-am.com

Call Client Services 0800 864 418

**Email** clientservice@camissa-am.com

**Fax** 088 021 671 3112

### **Fees and charges**

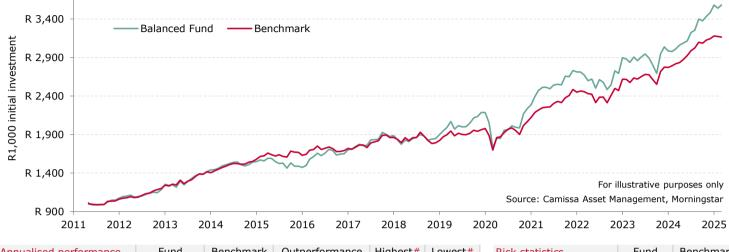
(excl VAT)	
Initial fee	0.00%
Financial adviser fee	max 3.00%
Ongoing advice fee	max 1.00% pa
Management fee	1.25% pa

	1 year	3 years
TER <sup>1</sup>	1.50%	1.50%
TC <sup>2</sup>	0.22%	0.22%

Minimum dislcosure document/monthly fund fact sheet

# Camissa Balanced Fund March 2025

## Performance<sup>1</sup>



Annualised performance	Fund	Benchmark	Outperformance	Highest#	Lowest#	Risk statistics	Fund	Benchmark
1 year	18.9%	12.3%	6.6%	4.5%	-1.2%	Annualised deviation	9.9%	7.7%
3 years	10.3%	8.8%	1.5%	9.5%	-4.5%	Sharpe ratio*	0.3	0.3
5 years	15.7%	13.3%	2.4%	9.5%	-15.7%	Maximum gain <b>Φ</b>	26.5%	22.6%
10 years	8.7%	6.9%	1.8%	9.5%	-15.7%	Maximum drawdown <b></b>	-21.0%	-14.1%
Since inception	9.6%	8.6%	1.0%	9.5%	-15.7%	% positive months	65.9%	65.9%
# Highest and lowest monthly fund performance during specified period				• Consecutive months of change	ge in the sam	ne direction		

\* The Sharpe ratio is used to measure how well the return of an asset compensates the investor for the risk taken. The higher the Sharpe ratio the better the Fund's historical risk-adjusted performance has been. This is calculated by taking the difference between the Fund's annualised return and the risk-free (cash) rate, divided by the standard deviation of the Fund's returns.

<sup>1</sup> Performance is quoted from Morningstar as at month-end for a lump sum investment using Class A Net Asset Value (NAV) prices with income distributions reinvested (income is reinvested on the reinvestment date). NAV refers to the value of the fund's assets less the value of its liabilities, divided by the number of units in issue. Performance figures are quoted after the deduction of all costs incurred within the fund. Individual investor performance may differ as a result of initial fees, the actual investment date, the date of reinvestment and dividend withholding tax. All performances are annualised (ie the average annual return over the given time period). Actual annual figures are available on request from Client Service.

Fund size	R6.02 billion	Income distributions	
NAV	259.31 cpu	31 December 2024	3.79 cpu
Benchmark	South African - Multi Asset - High Equity funds mean	30 June 2024	3.32 cpu
ASISA category	South African - Multi Asset - High Equity	Investment minimum	
Launch date	3 May 2011	Lump sum R5,000	
		Debit order R500 pm	

Trustee Seggie Moodley Head: Standard Bank Trustee Services seggie.moodley@standardbank.co.za

Portfolio Manager

Gavin Wood - Gavin is a founder of Camissa Asset Management and has headed up the investment team since inception. He also serves as Executive Director. Previously he was an investment analyst with Coronation Fund Managers.

Camissa

Asset Management

#### Fund registration no (ISIN) ZAE000154985

Pricing: All funds are valued and priced at 15:00 each business day and at 17:00 on the last business day of the month. Forward pricing is used. The deadline for receiving instructions is 14:00 each business day to ensure same day value. Prices are published daily on our website.

The Camissa unit trust fund range is offered by Camissa Collective Investments (RF) Limited (Camissa), registration number 2010/009289/06. Camissa is a subsidiary of Camissa Asset Management (Pty) Limited [a licensed financial services provider (FSP No. 784)], the investment manager of the unit trust funds. Camissa is a member of the Association for Savings and Investment SA (ASISA) and is a registered management company in terms of the Collective Investment Schemes Control Act, No 45 of 2002.

Unit trusts are generally medium to long-term investments. The value of units will fluctuate and past performance should not be used as a guide for future performance. Camissa does not provide any guarantee either with respect to the capital or the return of the portfolio(s). Foreign securities may be included in the portfolio(s) and may result in potential constraints on liquidity and the repatriation of funds. In addition, macroeconomic, political, foreign exchange, tax and settlement risks may apply. However, our robust investment process takes these factors into account. Unit trusts are traded at ruling prices and can engage in scrip lending and borrowing. Exchange rate movements, where applicable, may affect the value of underlying investments. Different classes of units may apply and are subject to different fees and charges. A schedule of the maximum fees, charges and commissions is available upon request. Commission and incentives may be paid, and if so, would be included in the overall costs. Camissa has the right to close the portfolio to new investors in order to manage it more effectively in accordance with its mandate. Additional information is available free of charge on our website or from Client Service.